## PAPAGO CO., LTD (TWSE 3632) 2022 Investor Coference

研勤科技股份有限公司

台北市11494內湖區港墘路200號4樓 4F., No. 200, Gangqian Rd., Neihu Dist., Taipei City, 11494, Taiwan (R.O.C.)

報告人:陳柏任 2022. Dec.12

### PAPAGO! 研勤科技股份有限公司

## Disclaimer

- This presentation contained herein may include prospects, statements of future expectations and other forward-looking statements that are based on management's current views and assumptions and involve known and unknown risks and uncertainties. Actual results, performance or events may differ materially from those expressed or implied in such forward-looking statements. Such deviations may arise due to, without limitation, (i) changes of the market demand, competitive situation, and international economic conditions (ii) fluctuations of prices and exchange rates (iii) upstream and downstream supply chain. Many of these factors are beyond Chia Her's control.
- The company assumes no obligation to update any information or forwardlooking statement contained herein. This presentation cannot be used without prior written consent from Chia Her.

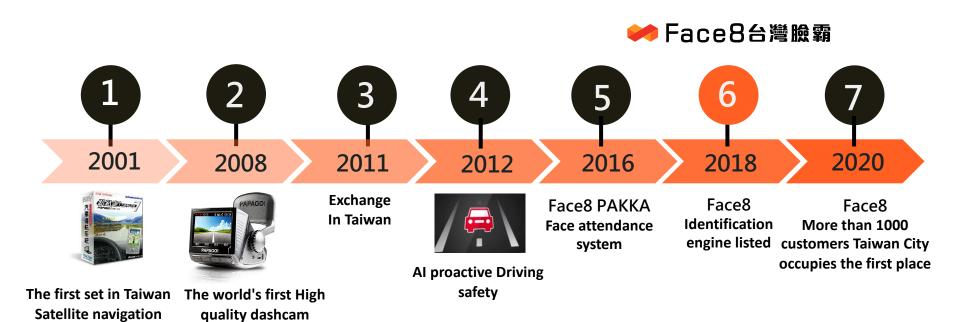




- 1. Industry Overview
- 2. Operational overview
- 3. Financial status
- 4. Operational objectives
- 5. Q&A



## **PAPAGO!**<sup>®</sup> About PAPAGO!



PAPAGO!"

system

## Customer



PAPAGO!

## Customer



## **Catering Industry**



掌門精釀啤酒

- Craft beer
- Brewing
- Beer bar
- Restaurant
- Co-branded











## **Kiosk Industry**

## FarBar

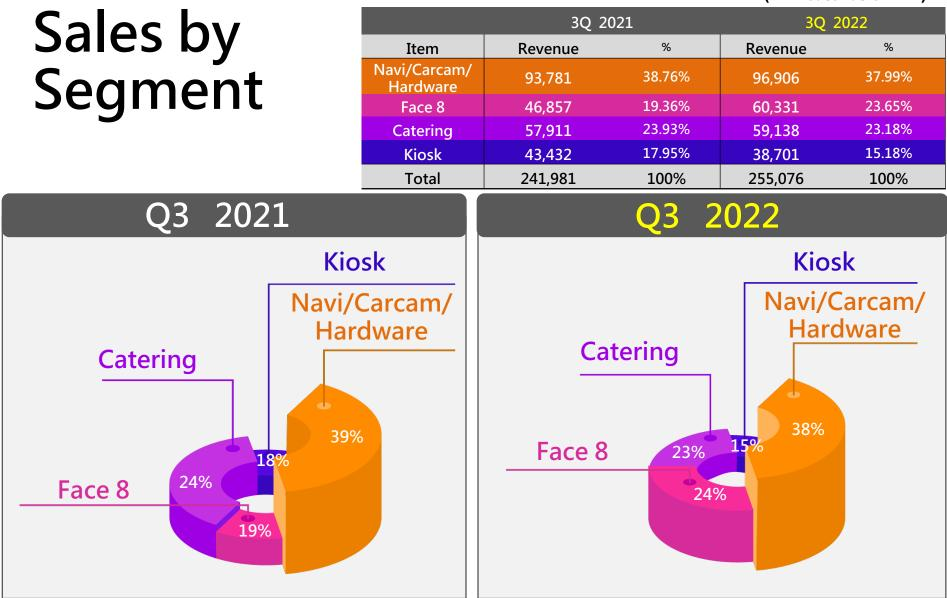
- Kiosk
  - Floor stand
  - Easel
  - Wall
  - Hanging
- Content
  Management System





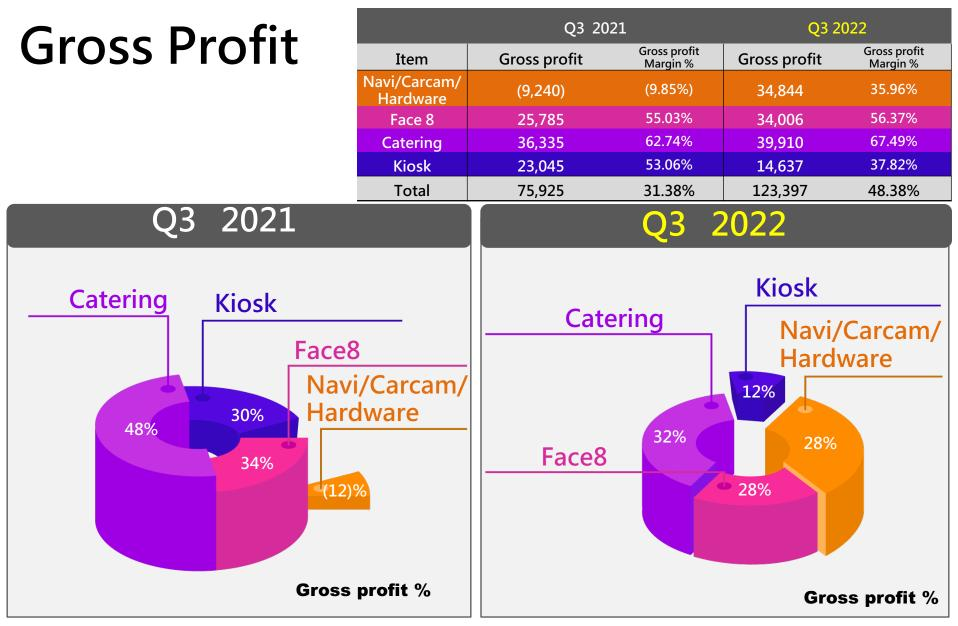


### (In Thousands of NTD)





#### (In Thousands of NTD)



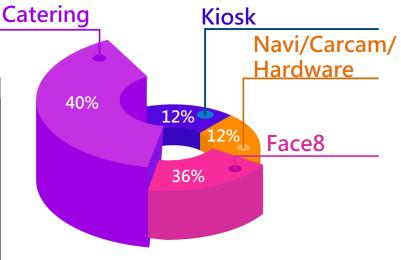


### **Operating Expense**

Na

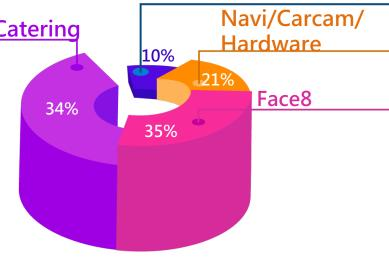
PAPAGO!

		(In Thousands of NT				ls of NTD)	
Q3 2022							
Item	Person	Rent Expense	utilities expense	Depreciation expense	Other expense	Total	
wi/Carcam Hardware	23,235	245	146	864	(8,715)	15,775	
Face 8	28,767	1,154	687	4,073	11,831	46,512	
atering	22,227	9,762	2,260	7,367	10,642	52,258	
Kiosk	11,595	167	28	665	3,510	15,965	
Total	85,824	11,328	3,121	12,969	17,268	130,510	



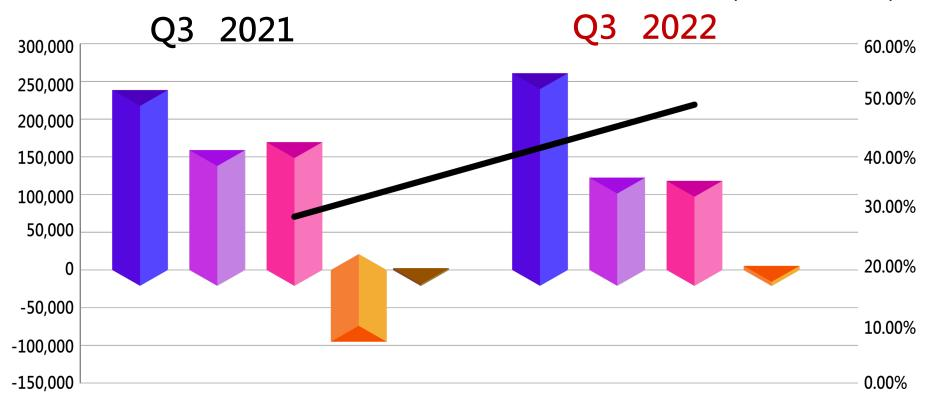
**Kiosk** 

				(Ir	n Thousan	ds of NTD)	
		(	Q3 2021				
Item	Person	Rent Expense	utilities expense	Depreciation expense	Other expense	Total	
Navi/Carcam /Hardware	20,855	443	172	523	12,709	34,702	
Face 8	24,146	1,882	731	2,223	29,776	58,758	
Catering	22,594	8,861	2,098	13,931	9,518	57,002	
Kiosk	12,707	119	9	1,245	3,065	17,145	
Total	80,302	11,305	3,010	17,922	55,068	167,607	



## **Operational overview**

(In Thousands of NTD)



	Q3 2021	Q3 2022
Net Sales	241,981	255,076
Cost of Goods Sold	166,056	131,679
Operating Expense	167,607	130,510
Income (Loss) After Tax	(95,238)	2,862
After Tax EPS	(2.33)	0.07
Gross margin	31.38%	48.38%



## **Operational objectives**

- Continue to deepen AI image recognition, expand application fields, and promote Southeast Asian markets.
- Kiosk— Strengthen the integration ability of the cloud background.
- Craft Beer— After the pandemic Covid-19, we strive to maintain stores and turn losses into profits in Taiwan and Hong Kong.
- Navigation— Launch truck navigation and fleet management system next year.
- Carcam— Focus on launching new high resolution electronic rearview mirrors.



# Q&A

